

SCB Asset Management Co.,Ltd.

SCB US Active Equity Fund

Accumulation SCBUSAA

Fund Type / Peer Group

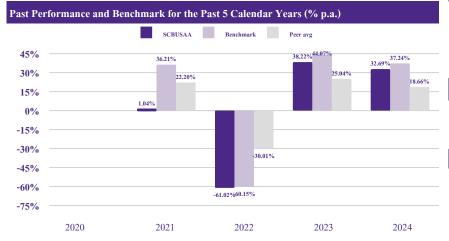
- Fund type: Equity Fund/Cross Investing Fund/Feeder Fund/Fund that focuses on investing with foreign investment risk
- AIMC category: US Equity

Investment Policy and Strategy

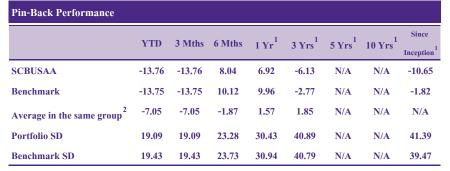
• The Fund is a feeder fund investing mainly in the investment units of Morgan Stanley Investment Funds - US Growth Fund (the Master Fund) Class Z Accumulation USD Currency. The Master Fund's investment objective is to seek long term capital appreciation, measured in US Dollars, by investing primarily in securities issued by US companies and on an ancillary basis in securities issued by companies that are not from the US. The Master Fund may invest up to 10% of its net assets in China A-Shares via Stock Connect.

The Fund may invest in investment units of mutual funds or property funds (Type 1) or REITs or infra funds under management of SCBAM not exceeding 100% of NAV.

- Management company's name of the master fund: Morgan Stanley Investment Management
- The Fund may consider investing in derivatives for purposes of enhancing the efficiency of portfolio management and/or hedging exchange rate risk which depends on fund manager's discretion.
- Fund's management strategy: The Fund has a passive management strategy aiming to achieve performance close to the Master Fund while the Master Fund has an active management strategy aiming to achieve performance higher than the benchmark.




Remark: In the year the Fund was registered, the performance will be shown from the date of registration of the Fund until the end of calendar year.



Remark: ¹% per year

Risk Spectrum



6: High Risk

Invest on average over a year no less than 80% of NAV mainly in equity instruments.

Fund Facts

Inception Date	19 January 2021
Share class launch date	19 January 2021
Dividend payment policy	No
Fund Maturity	None

Fund Manager

Mr.Vijak Na Chiengmai	9 April 2023
MissNarintra Tinnaratsakulchai	2 November 2021

Benchmark

The Master Fund's performance 100% Adjusted with the FX hedging cost to calculate return into Thai Baht on investment date (60%) and adjusted with the exchange rate to compare with Thai Baht on return calculation date (40%). (Change of benchmark is effective from 1 April 2025 onwards.)

Notice

- Investment in mutual funds is not a money deposit.
- Past performance of the fund is not a guarantee for future performance.

Certified by the CAC (Thailand's Private Sector Collective Action)

Coalition Against Corruption: CAC

²Average in the same group according to the AIMC category of mutual funds

Subscription		Redemption			
Subscription Date:	Every trading d	ay	Redemption Date:	Every	trading day
Office Hours:	From business of 15.30 hrs. SCB I business opening hrs.	EASY APP from		15.30 l	business opening time - hrs. SCB EASY APP from ss opening time - 16.00
Minimum Initial S	Subscription:	1,000 Baht	Minimum Redempt	tion:	1,000 Baht
Minimum Subsequent Subscription:		1,000 Baht	Minimum Balance:		1,000 Baht
			Period of Payment:		T+4 (Settlement within 4 tradings day after redemption date)
		(The Managemen	t Com	pany reserves the right to	
			change the settlement period, which will not excee 6 business days from the redemption date.)		

Fees Collected from the Fund (%p.a. of NAV) (included of VAT)			
Fees	Maximum not exceeding	Actual Charged	
Management Fee	2.68	1.61	
Total Expense	3.21	1.71	

Remark : - The Management Company may consider changing the actual charged fees to reflect its strategy or administrative costs.

Fees Collected from Unit holders (% of Trading Value) (included of VAT)			
Fees	Maximum not exceeding	Actual Charged	
Front-end fee	3.21	1,61	
Back-end fee	3.21	waived	
Switch In fee	3.21	1,61	
Switch Out fee	3.21	waived	
Transfer fee	Baht 10 per 1,000 units	Baht 10 per 1,000 units	

Remark: - The Management Company may consider changing the actual charged fees to reflect its strategy or administrative costs.

- Brokerage fee for subscription / redemption / switching will not exceed 0.75% of investment units value. (waived)

Asset Allocation		Top 5 Holdings	
Asset	% NAV	Securities	
UNIT TRUST	99.20	MORGAN STANLEY INVESMENT	
CUSTODIAN BANK, TERM &	6.85	FUNDS - US GROWTH FUND	
SAVING DEPOSIT, CERTIFICATE			
OF DEPOSIT			
DERIVATIVE	-0.08		
OTHER ASSET	-5.97		

Statistical data		
Maximum Drawdown	-69.56%	
Recovering Peroid	N/A	
FX Hedging	75.44%	
Portfolio Turnover	2.04	
Sharpe ratio	-	
Alpha	-10.46%	
Beta	0.93	
Tracking Error	-	

Top 5 Holdings of Master Fund		
Securities	% NAV	
Cloudflare Inc	8.69	
DoorDash Inc	7.47	
Tesla Inc	6.94	
Shopify Inc	6.76	
MicroStrategy Inc	5.96	

Sector Allocation of Master Fund		
Sector	% NAV	
Information Technology	41.19	
Consumer Discretionary	28.28	
Financials	9.12	
Health Care	8.38	
Communication Services	4.79	
Other	1.13	

Remark: Master fund data, as of 31 March 2025

% NAV 99.20 Investment in any fund more than 20% of NAV

Fund Name: MORGAN STANLEY INVESMENT FUNDS - US GROWTH FUND ISIN code: LU0360477805

Bloomberg code: MSUEGZU LX

Definition

Maximum Drawdown refers to the highest percentage loss of the fund over the past 5 years (or since inception if the fund has been established for less than 5 years). It is calculated from the highest unit value to the lowest unit value during the period that the unit value is declining. The Maximum Drawdown is an indicator of the risk of loss from investing in the fund. **Recovering Period** is used to give investors an idea of how long it will take from the time of maximum loss of the fund to the recovery of initial investment.

FX Hedging refers to the percentage of investments denominated in foreign currency that are hedged against exchange rate risk.

Portfolio Turnover Ratio (PTR) indicates the trading frequency of securities in the investment portfolio of the fund over a given period. It is calculated by taking the lower value between the total amount of new securities purchased and the total amount of securities sold over the past 1 year, divided by the average NAV of the same period. The fund with high PTR reflects frequent trading by the fund manager which leads to high trading costs. Investors should compare this data with the fund performance in order to evaluate the worthiness of such trading strategy.

Sharpe Ratio is the ratio between the excess return of the fund and the investment risk. It is calculated from the difference between the investment return of the fund and the risk-free rate of return divided of returns for the investment. The Sharpe Ratio reflects how much returns the fund will receive to offset the investment risk of the fund. The fund with a higher Sharpe Ratio means that ii is managed more efficiently because it generates higher excess returns given the same level of investment risk.

Alpha is the excess return of the fund relative to the return of its corresponding benchmark. A high alpha indicates that the fund generates higher return than its benchmark which is resulted from the efficiency of the fund manager in securities selection or determining the right timing for investment.

Beta is a measure of the returns of securities in the portfolio in relation to the market as a whole. A beta of less than 1 indicates that the returns of the fund's portfolio are less volatile than the overall market. On the other hand, a beta of greater than 1 indicates that the returns on the portfolio are more volatile than the market return.

Tracking Error The rate of return of the fund has the efficiency to replicate the corresponding benchmark. If the tracking error is low, it implies that the fund is able to generate similar returns to its benchmark efficiently. The fund with high tracking error will have an average rate of return that is more deviated from the benchmark.

Yield to Maturity (YTM) is the rate of return for investing in a debt instrument assuming that the investor holds the asset until its maturity date. It is calculated from the coupon payments to be earned by the investor over the remaining term of the instrument plus the face value due at maturity which are discounted to a present value. YTM is used to measure the rate of return of a fixed income fund which is based on the weighted average YTM of each debt instrument in the portfolio of the fund. As YTM is expressed as an annual percentage rate, it can be used for performance comparison among the fixed income funds with a 'buy and hold' investment strategy and similar investment characteristics.

SCB Asset Management Co.,Ltd.

Tel.: 0-2949-1500, 0-2777-7777 website: www.scbam.com

Address: 7-8th Floor. SCB Park Plaza 1, 18 Ratchadapisek Road,