

SCB Asset Management Co.,Ltd.

SCB TREASURY MONEY PLUS OPEN END FUND

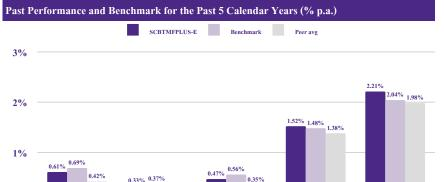
CLASS E SCBTMFPLUS-E

Fund Type / Peer Group

- Fund type: Fixed Income Fund/Money Market Fund/Fund that invests without foreign investment risk
- AIMC category: Money Market Government

Investment Policy and Strategy

- The Fund invests in government instruments such as treasury bills, government bonds, Bank of Thailand bonds or bonds or debt instruments issued, guaranteed or availed by Financial Institutions Development Fund, or bonds or debt instruments issued, availed or guaranteed by the Ministry of Finance at least 80% of the NAV, provided that those debt instruments invested in must have a settlement date not exceeding 397 days from the date of investment. The Fund will maintain the portfolio duration of the instruments invested at any time at not exceeding 92 days.
- The Fund may consider investing in derivatives for hedging purposes.
- Fund's management strategy: The Fund aims to achieve performance higher than the benchmark (Active Management).



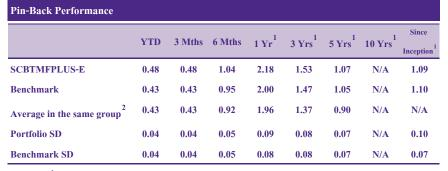
Remark: In the year the Fund was registered, the performance will be shown from the date of registration of the Fund until the end of calendar year.

2022

2023

0.18%


2021



Remark: ¹% per year

2020

Risk Spectrum



1: Low Risk

Invest in deposits, deposit-equivalent instruments, and Government bonds or BOT bonds, which have a maturity of not exceeding 397 days, without foreign investment exposure.

Fund Facts	
Inception Date	5 September 2012
Share class launch date	10 June 2019
Dividend payment policy	No
Fund Maturity	None
Fund Manager	
Mr.Eakaluck Krasaesian	5 September 2012
MissThatchaporn Ophatkhajorndet	17 August 2021

Benchmark

(1) Zero Rate Return (ZRR) Index 1-Month 40% (2) Zero Rate Return (ZRR) Index 3-Month 40% (3) Average of 3-month fixed deposit interest rate with amount of less than 5 million baht from Bangkok Bank PLC, Kasikorn Bank PLC and Siam Commercial Bank PLC (after tax) 20%

Notice

2024

- Investment in mutual funds is not a money deposit.
- Past performance of the fund is not a guarantee for future performance.

Certified by the CAC (Thailand's Private Sector Collective Action)

Coalition Against Corruption: CAC

Average in the same group according to the AIMC category of mutual funds

Subscription		Redemption	
Subscription Dat	e: Every trading day	Redemption Date: Every to	rading day
Office Hours:	From business opening time - 15.30 hrs.	Office Hours: From b	usiness opening time -
Minimum Initia	l Subscription: 1 Baht	Minimum Redemption:	1 Baht
Minimum Subsequent Subscription: 1 Baht		Minimum Balance:	1 Baht
		Period of Payment:	T+1 (Settlement within 1 trading day after redemption date)
		(The Management Company reserves the right to change the settlement period, which will not exceed 5 business days from the redemption date.)	

Remark: Subscribe and redeem of investment units through SCBAM Fund Click Application.

The Management Company may reject subscription orders and/or switch-in orders if the remaining investment unit value, net subscription value of investment units, and net switching-in value of investment units of each unitholder's account and/or each unitholder in all investment units through electronic channels and all types of investment units for tax privileges via electronic channels* when combined with all funds under the management of the Management Company with a combined value of more than one million baht (1st total value). However, for investment units classified as electronic channels of mutual funds for tax privileges* and investment units classified for tax privileges via electronic channels*, the total value shall not exceed 300,000 Baht (2nd total value). The 2nd total value is included in the 1st total value.

 $*means\ Super\ Savings\ Fund\ E-channel\ share\ class,\ Thailand\ ESG\ Fund\ E-channel\ share\ class\ and\ other\ share\ classes\ for\ tax\ benefits\ through\ electronic\ channels\ that\ may\ occur\ in\ the\ future.$

**means Retirement Mutual Fund and other mutual funds for tax benefits that may occur in the future.

Fees Collected from the Fund (%p.a. of NAV) (included of VAT)

Fees	Maximum not exceeding	Actual Charged
Management Fee	0.96	waived
Total Expense	3.21	0.10

Remark: - The Management Company may consider changing the actual charged fees to reflect its strategy or administrative costs.

Fees Collected from Unit holders (% of Trading Value) (included of VAT) $\,$

Fees	Maximum not exceeding	Actual Charged	
Front-end fee	none	none	
Back-end fee	none	none	
Switch In fee	none	none	
Switch Out fee	none	none	
Transfer fee	Baht 10 per 1,000 units	Baht 10 per 1,000 units	

Remark: - The Management Company may consider changing the actual charged fees to reflect its strategy or administrative costs.

Asset Allocation		Top 5 Holdings		
Asset	% NAV	Securities	Credit rating	% NAV
BOND, BOT BOND CUSTODIAN BANK, TERM &	88.77 8.62	BANK OF THAILAND BOND	AAA	13.52
SAVING DEPOSIT, CERTIFICATE OF DEPOSIT	6.02	BANK OF THAILAND BOND 4/92/2025	AAA	8.23
TREASURY BILL	2.66	FIXED 12 MTH GOVERNMENT	AAA	8.07
OTHER ASSET	-0.05	HOUSING BANK		
		BANK OF THAILAND BOND 3/91/2025	AAA	7.74
		BANK OF THAILAND BOND 7/91/2025	AAA	7.24

-	
-	
0.90	
2 Months 5 Days	
1.97% Per year	

1 op 5 Issuers		
Issuer	Credit rating	% NAV
BANK OF THAILAND	AAA	88.77
GOVERNMENT HOUSING BANK	AAA	8.07
THE MINISTRY OF FINANCE OF THE	AAA	2.66
KINGDOM OF THAILAND		
KASIKORNBANK PCL.	AA+(tha)	0.54
UNITED OVERSEAS BANK (THAI) PCL.	AAA(tha)	0.02
Credit Rating		

Local

99.51

GOV/AAA/AAA(tha)

National

International

Definition

Maximum Drawdown refers to the highest percentage loss of the fund over the past 5 years (or since inception if the fund has been established for less than 5 years). It is calculated from the highest unit value to the lowest unit value during the period that the unit value is declining. The Maximum Drawdown is an indicator of the risk of loss from investing in the fund. **Recovering Period** is used to give investors an idea of how long it will take from the time of maximum loss of the fund to the recovery of initial investment.

FX Hedging refers to the percentage of investments denominated in foreign currency that are hedged against exchange rate risk.

Portfolio Turnover Ratio (PTR) indicates the trading frequency of securities in the investment portfolio of the fund over a given period. It is calculated by taking the lower value between the total amount of new securities purchased and the total amount of securities sold over the past 1 year, divided by the average NAV of the same period. The fund with high PTR reflects frequent trading by the fund manager which leads to high trading costs. Investors should compare this data with the fund performance in order to evaluate the worthiness of such trading strategy.

Sharpe Ratio is the ratio between the excess return of the fund and the investment risk. It is calculated from the difference between the investment return of the fund and the risk-free rate of return divided of returns for the investment. The Sharpe Ratio reflects how much returns the fund will receive to offset the investment risk of the fund. The fund with a higher Sharpe Ratio means that ii is managed more efficiently because it generates higher excess returns given the same level of investment risk.

Alpha is the excess return of the fund relative to the return of its corresponding benchmark. A high alpha indicates that the fund generates higher return than its benchmark which is resulted from the efficiency of the fund manager in securities selection or determining the right timing for investment.

Beta is a measure of the returns of securities in the portfolio in relation to the market as a whole. A beta of less than 1 indicates that the returns of the fund's portfolio are less volatile than the overall market. On the other hand, a beta of greater than 1 indicates that the returns on the portfolio are more volatile than the market return.

Tracking Error The rate of return of the fund has the efficiency to replicate the corresponding benchmark. If the tracking error is low, it implies that the fund is able to generate similar returns to its benchmark efficiently. The fund with high tracking error will have an average rate of return that is more deviated from the benchmark.

Yield to Maturity (YTM) is the rate of return for investing in a debt instrument assuming that the investor holds the asset until its maturity date. It is calculated from the coupon payments to be earned by the investor over the remaining term of the instrument plus the face value due at maturity which are discounted to a present value. YTM is used to measure the rate of return of a fixed income fund which is based on the weighted average YTM of each debt instrument in the portfolio of the fund. As YTM is expressed as an annual percentage rate, it can be used for performance comparison among the fixed income funds with a 'buy and hold' investment strategy and similar investment characteristics.

SCB Asset Management Co.,Ltd.

Tel.: 0-2949-1500, 0-2777-7777 website: www.scbam.com

Address: 7-8th Floor. SCB Park Plaza 1, 18 Ratchadapisek Road,