

SCB Asset Management Co.,Ltd.

### SCB Semiconductor

# Accumulation SCBSEMI(A)

None

## Fund Type / Peer Group

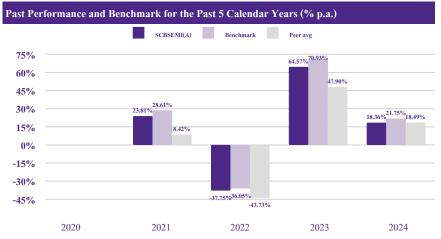
- $\bullet \ Fund \ type: Equity \ Fund/Cross \ Investing \ Fund/Feeder \ Fund/Sector \ Fund/Fund \ that \ focuses \ on \ investing \ with \ foreign \ investment \ risk$
- AIMC category: Technology Equity

### **Investment Policy and Strategy**

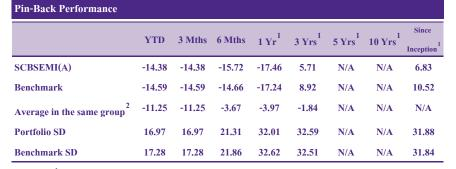
• The Fund is a feeder fund investing mainly in the investment units of VanEck Semiconductor UCITS ETF (the Master Fund) USD Currency. The Master Fund will invest in equity securities and depositary receipts of U.S. exchange-listed companies in the semiconductor industry which are listed or traded on the Markets. The Master Fund uses a replication strategy by investing directly in the underlying equity securities, being the stock, American depository receipts (ADRs), and global depository receipts (GDRs), that consists of the component securities of the MVIS US Listed Semiconductor 10% Capped Index (the Index) in order to replicate, before fees and expenses, the Index.

The Fund may invest in investment units of mutual funds or property funds (Type 1) or REITs or infra funds under management of SCBAM not exceeding 20% of NAV.

- Management company's name of the master fund: VanEck Asset Management B.V.
- The Fund may consider investing in derivatives for purposes of enhancing the efficiency of portfolio management and/or hedging exchange rate risk which depends on fund manager's discretion.
- Fund's management strategy: The Fund has a passive management strategy aiming to achieve
  performance close to the Master Fund while the Master Fund also has a passive management strategy
  aiming to achieve performance close to the benchmark.




Remark: In the year the Fund was registered, the performance will be shown from the date of registration of the Fund until the end of calendar year.



Remark: <sup>1</sup>% per year

## Risk Spectrum



7: High Risk

Invest on average over a year no less than 80% of NAV in equity instruments of some specific sectors.

### **Fund Facts**

Inception Date	15 June 2021
Share class launch date	15 June 2021
Dividend payment policy	No

# Fund Maturity Fund Manager

Mr.Vijak Na Chiengmai	9 April 2023

MissNarintra Tinnaratsakulchai 2 November 2021

#### Benchmark

The Master Fund's performance 100% adjusted with the FX hedging cost to calculate return into Thai Baht on investment date (80%) and adjusted with the exchange rate to compare with Thai Baht on return calculation date (20%). (Change of benchmark is effective from 1 April 2025 onwards.)

### Notice

- Investment in mutual funds is not a money deposit.
- Past performance of the fund is not a guarantee for future performance.

Certified by the CAC (Thailand's Private Sector Collective Action)

**Coalition Against Corruption: CAC** 

### **Morningstar Fund Rating**

Overall Rating 5: Global Technology: 31 March,



Average in the same group according to the AIMC category of mutual funds

Subscription			Redemption		
Subscription Date:	Every trading d	ay	Redemption Date: 1	Every	trading day
Office Hours:	From business of 15.30 hrs. SCB business opening hrs.	EASY APP from	1 1	15.30 1	business opening time - hrs. SCB EASY APP from ss opening time - 16.00
Minimum Initial S	ubscription:	1 Baht	Minimum Redempti	ion:	1 Baht
Minimum Subsequent Subscription: 1 Baht	Minimum Balance:		1 Baht		
			Period of Payment:		T+3 (Settlement within 3 tradings day after redemption date)
	(The Management	t Com	pany reserves the right to		
	change the settlem	ent pe	eriod, which will not excee		
		6 business days from the redemption date.)			

	o business days from	the reachiption date.)
Fees Collected from the Fund (%p.a. of NAV) (included of VAT)		
Fees	Maximum not exceeding	Actual Charged
Management Fee	2.68	1.07
Total Expense	3.21	1.17

Remark : - The Management Company may consider changing the actual charged fees to reflect its strategy or administrative costs.

Fees Collected from Unit holders (% of Trading Value) (included of VAT)			
Fees	Maximum not exceeding	Actual Charged	
Front-end fee	3.21	1.07	
Back-end fee	3.21	waived	
Switch In fee	3.21	1.07	
Switch Out fee	3.21	waived	
Transfer fee	Baht 10 per 1,000 units	Baht 10 per 1,000 units	

Remark: - The Management Company may consider changing the actual charged fees to reflect its strategy or administrative costs.

- Brokerage Fees for trading securities upon purchasing/selling/switching investment units shall not exceed 0.75% of investment unit value (waived).

Asset Allocation		Top 5 Holdings	
Asset	% NAV	Securities	Ì
UNIT TRUST	96.69	VANECK SEMICONDUCTOR UCITS ETF	
CUSTODIAN BANK, TERM & SAVING DEPOSIT, CERTIFICATE	2.09		
OF DEPOSIT DERIVATIVE	1.49		
OTHER ASSET	-0.27		

Statistical data		
Maximum Drawdown	-46.01%	
Recovering Peroid	1 Year2 Months	
FX Hedging	72.76%	
Portfolio Turnover	0.84	
Sharpe ratio	-	
Alpha	-9.06%	
Beta	0.97	
Tracking Error	-	

Top 5 Holdings of Master Fund			
Securities	% NAV		
ASML HOLDING NV	9.80		
TAIWAN SEMICONDUCTOR MANUFACTURING	CO 9.75		
L			
NVIDIA CORP	9.74		
BROADCOM INC	8.97		
ADVANCED MICRO DEVICES INC	7.41		

Foreign Investment Allocation of Master Fund		
Country	% NAV	
UNITED STATES	75.85	
NETHERLANDS	11.61	
TAIWAN, PROVINCE OF CHINA	9.75	
BERMUDA	1.97	
SWITZERLAND	0.76	

Sector Allocation of Master Fund	
Sector	% NAV
No Data	

Remark: Master fund data, as of 31 March 2025

% NAV 96.69 Investment in any fund more than 20% of NAV

Fund Name: VANECK SEMICONDUCTOR UCITS ETF ISIN code: IE00BMC38736

Bloomberg code: SMH LN

# Definition

**Maximum Drawdown** refers to the highest percentage loss of the fund over the past 5 years (or since inception if the fund has been established for less than 5 years). It is calculated from the highest unit value to the lowest unit value during the period that the unit value is declining. The Maximum Drawdown is an indicator of the risk of loss from investing in the fund. **Recovering Period** is used to give investors an idea of how long it will take from the time of maximum loss of the fund to the recovery of initial investment.

FX Hedging refers to the percentage of investments denominated in foreign currency that are hedged against exchange rate risk.

Portfolio Turnover Ratio (PTR) indicates the trading frequency of securities in the investment portfolio of the fund over a given period. It is calculated by taking the lower value between the total amount of new securities purchased and the total amount of securities sold over the past 1 year, divided by the average NAV of the same period. The fund with high PTR reflects frequent trading by the fund manager which leads to high trading costs. Investors should compare this data with the fund performance in order to evaluate the worthiness of such trading strategy.

Sharpe Ratio is the ratio between the excess return of the fund and the investment risk. It is calculated from the difference between the investment return of the fund and the risk-free rate of return divided of returns for the investment. The Sharpe Ratio reflects how much returns the fund will receive to offset the investment risk of the fund. The fund with a higher Sharpe Ratio means that ii is managed more efficiently because it generates higher excess returns given the same level of investment risk.

Alpha is the excess return of the fund relative to the return of its corresponding benchmark. A high alpha indicates that the fund generates higher return than its benchmark which is resulted from the efficiency of the fund manager in securities selection or determining the right timing for investment.

Beta is a measure of the returns of securities in the portfolio in relation to the market as a whole. A beta of less than 1 indicates that the returns of the fund's portfolio are less volatile than the overall market. On the other hand, a beta of greater than 1 indicates that the returns on the portfolio are more volatile than the market return.

**Tracking Error** The rate of return of the fund has the efficiency to replicate the corresponding benchmark. If the tracking error is low, it implies that the fund is able to generate similar returns to its benchmark efficiently. The fund with high tracking error will have an average rate of return that is more deviated from the benchmark.

Yield to Maturity (YTM) is the rate of return for investing in a debt instrument assuming that the investor holds the asset until its maturity date. It is calculated from the coupon payments to be earned by the investor over the remaining term of the instrument plus the face value due at maturity which are discounted to a present value. YTM is used to measure the rate of return of a fixed income fund which is based on the weighted average YTM of each debt instrument in the portfolio of the fund. As YTM is expressed as an annual percentage rate, it can be used for performance comparison among the fixed income funds with a 'buy and hold' investment strategy and similar investment characteristics.

SCB Asset Management Co.,Ltd.

Tel.: 0-2949-1500, 0-2777-7777 website: www.scbam.com

Address: 7-8th Floor. SCB Park Plaza 1, 18 Ratchadapisek Road,