

SCB Asset Management Co.,Ltd.

# **SCB China Technology RMF**

### **SCBRMCTECH**

### Fund Type / Peer Group

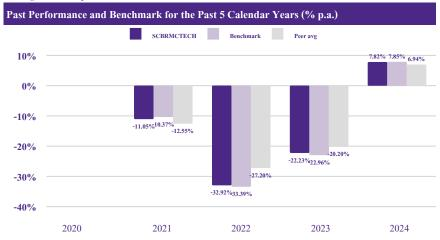
- Fund type: Equity Fund/Cross Investing Fund/Retirement Mutual Fund (RMF)/Feeder Fund/Sector Fund/Fund that focuses on investing with foreign investment risk
- AIMC category: Greater China Equity

### **Investment Policy and Strategy**

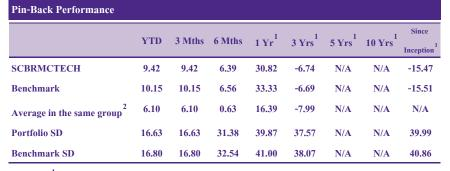
• The Fund is a feeder fund investing mainly in the investment units of Invesco China Technology ETF (the Master Fund) USD Currency. The Master Fund is based on the FTSE China Incl A 25% Technology Capped Index (Index). The Master Fund will invest at least 90% of its total assets in securities that comprise the Index as well as American depositary receipts and global depositary receipts based on the securities in the Index.

The Fund may invest in investment units of mutual funds or property funds (Type 1) or REITs or infra funds under management of SCBAM not exceeding 20% of NAV.

- Management company's name of the master fund: Invesco Capital Management LLC
- The Fund may consider investing in derivatives for purposes of enhancing the efficiency of portfolio management and/or hedging exchange rate risk of securities or assets denominated in foreign currencies held by the Fund against Thai baht at any time, not less than 90% of foreign invested asset value.
- Fund's management strategy: The Fund has a passive management strategy aiming to achieve
  performance close to the Master Fund while the Master Fund also has a passive management strategy
  aiming to achieve performance close to the benchmark.




Remark: In the year the Fund was registered, the performance will be shown from the date of registration of the Fund until the end of calendar year.



Remark: <sup>1</sup>% per year

### Risk Spectrum



7: High Risk

Invest on average over a year no less than 80% of NAV in equity instruments of some specific sectors.

### **Fund Facts**

Inception Date 31 August 2021

Share class launch date

Dividend payment policy No

Fund Maturity None

### **Fund Manager**

Mr.Vijak Na Chiengmai 9 April 2023

MissNarintra Tinnaratsakulchai 2 November 2021

#### Benchmark

The Master Fund's performance 100% adjusted with the FX hedging cost during the time period of benchmark's return calculation to calculate return into Thai Baht (95%) and adjusted with the exchange rate to calculate return into Thai Baht (5%).

### Notice

- Investment in mutual funds is not a money deposit.
- Past performance of the fund is not a guarantee for future performance.

### Certified by the CAC (Thailand's Private Sector Collective Action)

Coalition Against Corruption: CAC

Average in the same group according to the AIMC category of mutual funds

% NAV

Subscription		Redemption			
Subscription Date: Every trading day		Redemption Date: Every trading day			
Office Hours:	From business of 15.30 hrs. SCB business openin hrs.	EASY APP from	Office Hours:	15.30	business opening time - hrs. SCB EASY APP from ess opening time - 16.00
Minimum Initial Subscription: 1,000 Baht		Minimum Redemp	otion:	1,000 Baht	
Minimum Subsequent Subscription: 1,000 Bah		1,000 Baht	Minimum Balance	<b>:</b>	1,000 Baht
			Period of Payment	t:	T+2 (Settlement within 2 tradings day after redemption date)
		(The Management Company reserves the right to			
		change the settlement period, which will not exceed 6 business days from the redemption date.)			

Remark: Unitholders can pay for subscription of investment units via credit cards of Siam Commercial Bank Public Company Limited and Card X Company Limited or other credit card service providers in accordance with conditions specified by the Management Company.

Fees Collected from the Fund (%p.a. of NAV) (included of VAT)				
Fees	Maximum not exceeding	Actual Charged		
Management Fee	2,68	0.75		
Total Expense	3.21	0.86		

Remark: - The Management Company may consider changing the actual charged fees to reflect its strategy or administrative costs.

# Fees Collected from Unit holders (% of Trading Value) (included of VAT)

Fees	Maximum not exceeding	Actual Charged	
Front-end fee	3,21	waived	
Back-end fee	3.21	waived	
Switch In fee	3.21	waived	
Switch Out fee	3.21	waived	
Transfer fee	Baht 10 per 1,000 units	Baht 10 per 1,000 units	

Remark: - The Management Company may consider changing the actual charged fees to reflect its strategy or administrative costs.

- Brokerage Fees for trading securities upon purchasing/selling/switching investment units shall not exceed 0.75% of investment unit value (waived).
- The Management Company has not yet allowed the transfer of investment units, in order to comply with investment conditions of Retirement Mutual Fund.

Asset Allocation		Top 5 Holdings		
Asset	% NAV	Securities	% NAV	
UNIT TRUST	98.95	INVESCO CHINA TECHNOLOGY	98.95	
CUSTODIAN BANK, TERM & SAVING DEPOSIT, CERTIFICATE OF DEPOSIT	2.29	ETF		
OTHER ASSET	-0.20			
DERIVATIVE	-1.05			

	SCDRWCTECH		
Statistical data			
Maximum Drawdown	-64.97%		
Recovering Peroid	N/A		
FX Hedging	95.41%		
Portfolio Turnover	0.14		
Sharpe ratio	-		
Alpha	-0.17%		
Beta	1.00		
Tracking Error	-		
Top 5 Holdings of Master Fund			

Top 5 Holdings of Master Fund		
Securities	% NAV	
Tencent	10.48	
Meituan	8.65	
PDD ADR	7.81	
Baidu	6.87	
Kuaishou Technology	5.50	
Foreign Investment Allocation of Master Fund		

CHINA	100.00
Sector Allocation of Master Fund	
Sector	% NAV
Technology	100.00

Remark: Master fund data, as of 31 December 2024

Country

Investment in any fund more than 20% of NAV

Fund Name: INVESCO CHINA TECHNOLOGY ETF ISIN code: US46138E8003

Bloomberg code: CQQQ UP

## Definition

**Maximum Drawdown** refers to the highest percentage loss of the fund over the past 5 years (or since inception if the fund has been established for less than 5 years). It is calculated from the highest unit value to the lowest unit value during the period that the unit value is declining. The Maximum Drawdown is an indicator of the risk of loss from investing in the fund. **Recovering Period** is used to give investors an idea of how long it will take from the time of maximum loss of the fund to the recovery of initial investment.

FX Hedging refers to the percentage of investments denominated in foreign currency that are hedged against exchange rate risk.

**Portfolio Turnover Ratio (PTR)** indicates the trading frequency of securities in the investment portfolio of the fund over a given period. It is calculated by taking the lower value between the total amount of new securities purchased and the total amount of securities sold over the past 1 year, divided by the average NAV of the same period. The fund with high PTR reflects frequent trading by the fund manager which leads to high trading costs. Investors should compare this data with the fund performance in order to evaluate the worthiness of such trading strategy.

Sharpe Ratio is the ratio between the excess return of the fund and the investment risk. It is calculated from the difference between the investment return of the fund and the risk-free rate of return divided of returns for the investment. The Sharpe Ratio reflects how much returns the fund will receive to offset the investment risk of the fund. The fund with a higher Sharpe Ratio means that ii is managed more efficiently because it generates higher excess returns given the same level of investment risk.

Alpha is the excess return of the fund relative to the return of its corresponding benchmark. A high alpha indicates that the fund generates higher return than its benchmark which is resulted from the efficiency of the fund manager in securities selection or determining the right timing for investment.

Beta is a measure of the returns of securities in the portfolio in relation to the market as a whole. A beta of less than 1 indicates that the returns of the fund's portfolio are less volatile than the overall market. On the other hand, a beta of greater than 1 indicates that the returns on the portfolio are more volatile than the market return.

**Tracking Error** The rate of return of the fund has the efficiency to replicate the corresponding benchmark. If the tracking error is low, it implies that the fund is able to generate similar returns to its benchmark efficiently. The fund with high tracking error will have an average rate of return that is more deviated from the benchmark.

Yield to Maturity (YTM) is the rate of return for investing in a debt instrument assuming that the investor holds the asset until its maturity date. It is calculated from the coupon payments to be earned by the investor over the remaining term of the instrument plus the face value due at maturity which are discounted to a present value. YTM is used to measure the rate of return of a fixed income fund which is based on the weighted average YTM of each debt instrument in the portfolio of the fund. As YTM is expressed as an annual percentage rate, it can be used for performance comparison among the fixed income funds with a 'buy and hold' investment strategy and similar investment characteristics.

SCB Asset Management Co.,Ltd.

Tel.: 0-2949-1500, 0-2777-7777 website: www.scbam.com

Address: 7-8th Floor. SCB Park Plaza 1, 18 Ratchadapisek Road,