

SCB Asset Management Co.,Ltd.

SCB US Equity NDQ

Individual/Group SCBNDQ(P)

Fund Type / Peer Group

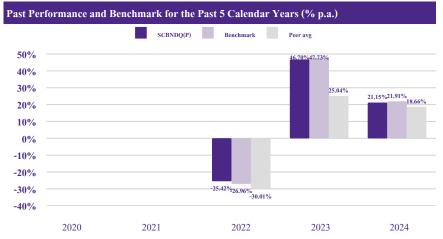
- Fund type: Equity Fund/Cross Investing Fund/Feeder Fund/Fund that focuses on investing with foreign investment risk
- AIMC category: US Equity

Investment Policy and Strategy

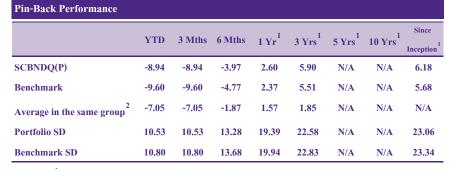
• The Fund is a feeder fund investing mainly in the investment units of Invesco NASDAQ 100 ETF (the Master Fund) USD Currency. The Master Fund is based on the NASDAQ-100 Index (Index). The Master Fund will invest at least 90% of its total assets in the securities that comprise the Index. The Index includes securities of 100 of the largest domestic and international nonfinancial companies listed on Nasdaq.

The Fund may invest in investment units of mutual funds or property funds (Type 1) or REITs or infra funds under management of SCBAM not exceeding 20% of NAV.

- Management company's name of the master fund: Invesco Capital Management LLC
- The Fund may consider investing in derivatives for purposes of enhancing the efficiency of portfolio management and/or hedging exchange rate risk of securities or assets denominated in foreign currencies held by the Fund against Thai baht at any time, not less than 90% of foreign invested asset value.
- Fund's management strategy: The Fund has a passive management strategy aiming to achieve performance close to the Master Fund while the Master Fund also has a passive management strategy aiming to achieve performance close to the benchmark.




Remark: In the year the Fund was registered, the performance will be shown from the date of registration of the Fund until the end of calendar year.



Remark: ¹% per year

Risk Spectrum



6: High Risk

Invest on average over a year no less than 80% of NAV mainly in equity instruments.

Fund Facts

Inception Date	27 August 2021
Share class launch date	11 February 2022
Dividend payment policy	No
Fund Maturity	None
Fund Manager	

Mr.Vijak Na Chiengmai	9 April 2023
MissNarintra Tinnaratsakulchai	2 November 2021

Benchmark

The Master Fund's performance 100% adjusted with the FX hedging cost to calculate return into Thai Baht on investment date (95%) and adjusted with the exchange rate to compare with Thai Baht on return calculation date (5%).

Notice

- Investment in mutual funds is not a money deposit.
- Past performance of the fund is not a guarantee for future performance.

Certified by the CAC (Thailand's Private Sector Collective Action)

Coalition Against Corruption: CAC

Morningstar Fund Rating

Overall Rating 4: US Equity: 31 March, 2025



²Average in the same group according to the AIMC category of mutual funds

Subscription	Redemption
Subscription Date: Every trading day	Redemption Date: Every trading day
Office Hours: From business opening time - 15.30 hrs.	Office Hours: From business opening time - 15.30 hrs.
Minimum Initial Subscription: 1 Baht	Minimum Redemption: 1 Baht
Minimum Subsequent Subscription: 1 Baht	Minimum Balance: 1 Baht
	Period of Payment: T+2 (Settlement within 2 tradings day after redemption date)
	(The Management Company reserves the right to change the settlement period, which will not exceed
	6 business days from the redemption date.)

Remark: Initially, the Management Company only provides services to provident fund and/or private funds under the management of the Management Company.

Fees Collected from the Fund (%p.a. of NAV) (included of VAT)		
Fees	Maximum not exceeding	Actual Charged
Management Fee	1,61	waived
Total Expense	2.14	0.10

Remark: - The Management Company may consider changing the actual charged fees to reflect its strategy or administrative costs.

Fees Collected from Unit holders (% of Trading Value) (included of VAT)		
Fees	Maximum not exceeding	Actual Charged
Front-end fee	3.21	waived
Back-end fee	3.21	waived
Switch In fee	3.21	waived
Switch Out fee	3.21	waived
Transfer fee	Baht 10 per 1,000 units	Baht 10 per 1,000 units

Remark: - The Management Company may consider changing the actual charged fees to reflect its strategy or administrative costs.

- Brokerage Fees for trading securities upon purchasing/selling/switching investment units shall not exceed 0.75% of investment unit value (actually charged at 0.045%).

Asset Allocation Top 5 Holdings		Top 5 Holdings	gs .	
Asset	% NAV	Securities	% NAV	
UNIT TRUST	95.98	INVESCO NASDAQ 100 ETF	95.98	
CUSTODIAN BANK, TERM & SAVING DEPOSIT, CERTIFICATE OF DEPOSIT	3.36			
DERIVATIVE	0.62			
OTHER ASSET	0.04			

Statistical data		
Maximum Drawdown	-30.01%	
Recovering Peroid	7 Months	
FX Hedging	95.05%	
Portfolio Turnover	0.27	
Sharpe ratio		
Alpha	0.46%	
Beta	0.90	
Tracking Error	-	

Top 5 Holdings of Master Fund		
	Securities	% NAV
Apple		9.79
Nvidia		8.50
Microsoft		8.10
Amazon		5.96
Broadcom		4.63
	•	

Foreign Investment Allocation of Master Fund		
Country	% NAV	
UNITED STATES	97.84	
CHINA	0.75	
BRAZIL	0.55	
UNITED KINGDOM	0.47	
NETHERLANDS	0.39	

NETHERLANDS	0.39
Sector Allocation of Master Fund	
Sector	% NAV
No Data	

Remark: Master fund data, as of 31 December 2024

Investment in any fund more than 20% of NAV

Fund Name: INVESCO NASDAQ 100 ETF ISIN code: US46138G6492

Bloomberg code: QQQM UQ

Definition

Maximum Drawdown refers to the highest percentage loss of the fund over the past 5 years (or since inception if the fund has been established for less than 5 years). It is calculated from the highest unit value to the lowest unit value during the period that the unit value is declining. The Maximum Drawdown is an indicator of the risk of loss from investing in the fund. **Recovering Period** is used to give investors an idea of how long it will take from the time of maximum loss of the fund to the recovery of initial investment.

FX Hedging refers to the percentage of investments denominated in foreign currency that are hedged against exchange rate risk.

Portfolio Turnover Ratio (PTR) indicates the trading frequency of securities in the investment portfolio of the fund over a given period. It is calculated by taking the lower value between the total amount of new securities purchased and the total amount of securities sold over the past 1 year, divided by the average NAV of the same period. The fund with high PTR reflects frequent trading by the fund manager which leads to high trading costs. Investors should compare this data with the fund performance in order to evaluate the worthiness of such trading strategy.

Sharpe Ratio is the ratio between the excess return of the fund and the investment risk. It is calculated from the difference between the investment return of the fund and the risk-free rate of return divided of returns for the investment. The Sharpe Ratio reflects how much returns the fund will receive to offset the investment risk of the fund. The fund with a higher Sharpe Ratio means that ii is managed more efficiently because it generates higher excess returns given the same level of investment risk.

Alpha is the excess return of the fund relative to the return of its corresponding benchmark. A high alpha indicates that the fund generates higher return than its benchmark which is resulted from the efficiency of the fund manager in securities selection or determining the right timing for investment.

Beta is a measure of the returns of securities in the portfolio in relation to the market as a whole. A beta of less than 1 indicates that the returns of the fund's portfolio are less volatile than the overall market. On the other hand, a beta of greater than 1 indicates that the returns on the portfolio are more volatile than the market return.

Tracking Error The rate of return of the fund has the efficiency to replicate the corresponding benchmark. If the tracking error is low, it implies that the fund is able to generate similar returns to its benchmark efficiently. The fund with high tracking error will have an average rate of return that is more deviated from the benchmark.

Yield to Maturity (YTM) is the rate of return for investing in a debt instrument assuming that the investor holds the asset until its maturity date. It is calculated from the coupon payments to be earned by the investor over the remaining term of the instrument plus the face value due at maturity which are discounted to a present value. YTM is used to measure the rate of return of a fixed income fund which is based on the weighted average YTM of each debt instrument in the portfolio of the fund. As YTM is expressed as an annual percentage rate, it can be used for performance comparison among the fixed income funds with a 'buy and hold' investment strategy and similar investment characteristics.

SCB Asset Management Co.,Ltd.

Tel.: 0-2949-1500, 0-2777-7777 website: www.scbam.com