

SCB Asset Management Co.,Ltd.

## **SCB Thai Low Beta Equity**

# Accumulation SCBLOWBETA(A)

#### Fund Type / Peer Group

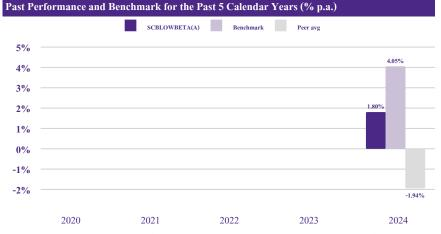
- Fund type: Equity Fund/Cross Investing Fund/Fund that invests without foreign investment risk
- AIMC category: Equity General

#### **Investment Policy and Strategy**

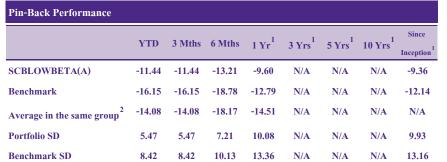
- The Fund invests in equities of companies listed in the Stock Exchange of Thailand on average in a fiscal year at least 80% of the NAV. The Fund aims to have an overall Beta lower than the market by rebalancing every 1 months to maintain such Beta. The principle for selecting stocks are:
- 1. Select stocks that are liquid and have large market capitalization to be the Investment Universe and then select stocks with low Beta to be rated individually.
- 2. Rate each stock by using Quantitative Analysis calculation based on various factors that have been broadly studied and researched, both in academic and investment fields, such as Value, Growth, Quality, Momentum, and Sentiment to create Multi-Factor Score.
- 3. Use the score to calculate the investment weight.

The Fund may invest in investment units of mutual funds or property funds (Type 1) or REITs or infra funds under management of SCBAM not exceeding 100% of NAV.

- The Fund may consider investing in derivatives for purposes of enhancing the efficiency of portfolio management and/or hedging.
- Fund's management strategy: The Fund aims to achieve performance higher than the benchmark (Active Management).




Remark: In the year the Fund was registered, the performance will be shown from the date of registration of the Fund until the end of calendar year.



Remark: <sup>1</sup>% per year

# Risk Spectrum



6: High Risk

Invest on average over a year no less than 80% of NAV mainly in equity instruments.

• •	
Fund Facts	
Inception Date	12 March 2024
Share class launch date	12 March 2024
Dividend payment policy	No
Fund Maturity	None
Fund Manager	
Mr.Krit Jannak	12 March 2024
Mr.Nathawuth Dejbordin	12 March 2024

#### Benchmark

SET Total Return Index (SET TRI) 100% The objective of benchmark is to represent the portfolio's composition and compare the Fund performance since the Fund invests in equities of companies listed in the Stock Exchange of Thailand and aims to have an overall Beta lower than the market.

### Notice

- Investment in mutual funds is not a money deposit.
- · Past performance of the fund is not a guarantee for future performance.

Certified by the CAC (Thailand's Private Sector Collective Action)

Coalition Against Corruption: CAC

<sup>&</sup>lt;sup>2</sup>Average in the same group according to the AIMC category of mutual funds

Subscription			Redemption		
Subscription Date: Every trading day		Redemption Date: Every trading day			
Office Hours:	From business of 15.30 hrs. SCB business opening hrs.	EASY APP from	Office Hours:	15.30	business opening time - hrs. SCB EASY APP from ess opening time - 16.00
Minimum Initial S	Subscription:	1,000 Baht	Minimum Redemp	otion:	1,000 Baht
Minimum Subsequent Subscription: 1,000 Baht		Minimum Balance	:	1,000 Baht	
			Period of Payment	:	T+2 (Settlement within 2 tradings day after redemption date)
			(The Management Company reserves the right to change the settlement period, which will not excee 5 business days from the redemption date.)		

Fees	Maximum not exceeding	Actual Charged
Management Fee	2.68	0.75
Total Expense	3.21	0.84

Remark : - The Management Company may consider changing the actual charged fees to reflect its strategy or administrative costs.

# Fees Collected from Unit holders (% of Trading Value) (included of VAT) Fees Maximum not exceeding Actu

Fees	Maximum not exceeding	Actual Charged
Front-end fee	3.21	0.75
Back-end fee	3.21	waived
Switch In fee	3.21	0.75
Switch Out fee	3.21	waived
Transfer fee	Baht 10 per 1,000 units	Baht 10 per 1,000 units

Remark: - The Management Company may consider changing the actual charged fees to reflect its strategy or administrative costs.

- Brokerage Fees for trading securities upon purchasing/selling/switching investment units shall not exceed 0.75% of investment unit value (actually charged amend from 0.05 to 0.0535, to be effective from 12 September 2024 onwards).

Asset Allocation		Top 5 Holdings	
Asset	% NAV	Securities	% NAV
EQUITY	97.88	TISCO FINANCIAL GROUP PCL.	9.23
CUSTODIAN BANK, TERM &	1.20	TTW PCL.	7.99
SAVING DEPOSIT, CERTIFICATE OF DEPOSIT		ADVANCED INFO SERVICE PCL.	6.00
OTHER ASSET	0.92	SCB X PCL.	5.61
		KRUNG THAI BANK PCL.	5.57

Statistical data		
Maximum Drawdown	-15.28%	
Recovering Peroid	N/A	
FX Hedging	-	
Portfolio Turnover	3.59	
Sharpe ratio	-1.17	
Alpha	2.11%	
Beta	0.80	
Tracking Error	-	

Sector Allocation		
Sector	% NAV	
BANKING	39.71	
ENERGY	15.44	
COMMUNICATION	8.99	
HEALTH	8.06	
FOOD & BEVERAGE	7.18	
Other	25.68	

**SCBLOWBETA(A)** 

## Definition

**Maximum Drawdown** refers to the highest percentage loss of the fund over the past 5 years (or since inception if the fund has been established for less than 5 years). It is calculated from the highest unit value to the lowest unit value during the period that the unit value is declining. The Maximum Drawdown is an indicator of the risk of loss from investing in the fund. **Recovering Period** is used to give investors an idea of how long it will take from the time of maximum loss of the fund to the recovery of initial investment.

FX Hedging refers to the percentage of investments denominated in foreign currency that are hedged against exchange rate risk.

Portfolio Turnover Ratio (PTR) indicates the trading frequency of securities in the investment portfolio of the fund over a given period. It is calculated by taking the lower value between the total amount of new securities purchased and the total amount of securities sold over the past 1 year, divided by the average NAV of the same period. The fund with high PTR reflects frequent trading by the fund manager which leads to high trading costs. Investors should compare this data with the fund performance in order to evaluate the worthiness of such trading strategy.

Sharpe Ratio is the ratio between the excess return of the fund and the investment risk. It is calculated from the difference between the investment return of the fund and the risk-free rate of return divided of returns for the investment. The Sharpe Ratio reflects how much returns the fund will receive to offset the investment risk of the fund. The fund with a higher Sharpe Ratio means that ii is managed more efficiently because it generates higher excess returns given the same level of investment risk.

Alpha is the excess return of the fund relative to the return of its corresponding benchmark. A high alpha indicates that the fund generates higher return than its benchmark which is resulted from the efficiency of the fund manager in securities selection or determining the right timing for investment.

Beta is a measure of the returns of securities in the portfolio in relation to the market as a whole. A beta of less than 1 indicates that the returns of the fund's portfolio are less volatile than the overall market. On the other hand, a beta of greater than 1 indicates that the returns on the portfolio are more volatile than the market return.

**Tracking Error** The rate of return of the fund has the efficiency to replicate the corresponding benchmark. If the tracking error is low, it implies that the fund is able to generate similar returns to its benchmark efficiently. The fund with high tracking error will have an average rate of return that is more deviated from the benchmark.

Yield to Maturity (YTM) is the rate of return for investing in a debt instrument assuming that the investor holds the asset until its maturity date. It is calculated from the coupon payments to be earned by the investor over the remaining term of the instrument plus the face value due at maturity which are discounted to a present value. YTM is used to measure the rate of return of a fixed income fund which is based on the weighted average YTM of each debt instrument in the portfolio of the fund. As YTM is expressed as an annual percentage rate, it can be used for performance comparison among the fixed income funds with a 'buy and hold' investment strategy and similar investment characteristics.

SCB Asset Management Co.,Ltd.

Tel.: 0-2949-1500, 0-2777-7777 website: www.scbam.com

Address: 7-8th Floor. SCB Park Plaza 1, 18 Ratchadapisek Road,