

SCB Asset Management Co.,Ltd.

SCB Global Value Equity

Accumulation SCBGVALUE(A)

Fund Type / Peer Group

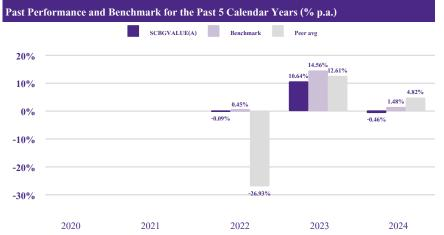
- Fund type: Equity Fund/Cross Investing Fund/Feeder Fund/Fund that focuses on investing with foreign investment risk
- AIMC category: Global Equity

Investment Policy and Strategy

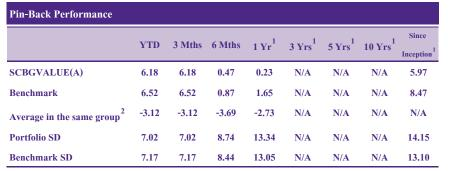
• The Fund is a feeder fund investing mainly in the investment units of iShares Edge MSCI World Value Factor UCITS ETF (the Master Fund) Class USD (Acc). The Master Fund invests in a portfolio of equity securities that as far as possible and practicable consist of the component securities of the MSCI World Enhanced Value Index (the Benchmark Index) by using optimisation techniques in order to achieve a similar return to the Benchmark Index. The Value Factor is based on three main equally weighted indicators of whether equity securities of a company provide good value: comparing the price of an equity to estimated future earnings of the company; the price of an equity security relative to the book value of the company; and enterprise value of a company relative to its operating cash flow.

The Fund may invest in investment units of mutual funds or property funds (Type1) or REITs or infra funds under management of SCBAM not exceeding 20% of NAV.

- · Management company's name of the master fund: BlackRock Asset Management Ireland Limited
- The Fund may consider investing in derivatives for purposes of enhancing the efficiency of portfolio management and/or hedging exchange rate risk of securities or assets denominated in foreign currencies held by the Fund against Thai baht, not less than 90% of foreign investment value.
- Fund's management strategy: The Fund has a passive management strategy aiming to achieve performance close to the Master Fund while the Master Fund also has a passive management strategy aiming to achieve performance close to the benchmark.




Remark: In the year the Fund was registered, the performance will be shown from the date of registration of the Fund until the end of calendar year.



Remark: ¹% per year

Risk Spectrum



6: High Risk

Invest on average over a year no less than 80% of NAV mainly in equity instruments.

Fund Facts	
Inception Date	26 July 2022
Share class launch date	26 July 2022
Dividend payment policy	No
Fund Maturity	None
Fund Manager	
· ·	
Mr.Vijak Na Chiengmai	9 April 2023

Benchmark

The Master Fund's performance 100% adjusted with the FX hedging cost to calculate return into Thai Baht on investment date (95%) and adjusted with the exchange rate to compare with Thai Baht on return calculation date (5%) (Change of benchmark is effective from 1 January 2025 onwards.)

Notice

- Investment in mutual funds is not a money deposit.
- Past performance of the fund is not a guarantee for future performance.

Certified by the CAC (Thailand's Private Sector Collective Action)

Coalition Against Corruption: CAC



Average in the same group according to the AIMC category of mutual funds

Subscription			Redemption	
Subscription Date:	Every trading d	ay	Redemption Date: E	very trading day
Office Hours:	From business of 15.30 hrs. SCB business opening hrs.	EASY APP from	15 bi	rom business opening time - 5.30 hrs. SCB EASY APP from usiness opening time - 16.00 rs.
Minimum Initial S	Subscription:	1,000 Baht	Minimum Redemptio	on: 1,000 Baht
Minimum Subseq	uent Subscription:	1,000 Baht	Minimum Balance:	1,000 Baht
			Period of Payment:	T+3 (Settlement within 3 tradings day after redemption date)
			(The Management Company reserves the right t	
				ent period, which will not exceed in the redemption date.)

Fees Collected from the Fund (%p.a. of NAV) (included of VAT)		
Fees	Maximum not exceeding	Actual Charged
Management Fee	2.68	1.07
Total Expense	3.21	1.19

Remark : - The Management Company may consider changing the actual charged fees to reflect its strategy or administrative costs.

Fees Collected from Unit holders (% of Trading Value) (included of VAT)			
Fees	Maximum not exceeding	Actual Charged	
Front-end fee	3,21	0.50	
Back-end fee	3.21	waived	
Switch In fee	3.21	0.50	
Switch Out fee	3.21	waived	
Transfer fee	Baht 10 per 1,000 units	Baht 10 per 1,000 units	

 $Remark: \hbox{- The Management Company may consider changing the actual charged fees to reflect its strategy or administrative costs.}$

- Brokerage Fees for trading securities upon purchasing/selling/switching investment units shall not exceed 0.75% of investment unit value (actually charged at 0.07%).

		9
Asset Allocation		Top 5 Holdings
Asset	% NAV	Securities
UNIT TRUST	100.02	ISHARES EDGE MSCI WORLD
CUSTODIAN BANK, TERM & SAVING DEPOSIT, CERTIFICATE	4.17	VALUE FACTOR UCITS ETF
OF DEPOSIT		
DERIVATIVE	-0.19	
OTHER ASSET	-4.00	

Statistical data		
Maximum Drawdown	-15.19%	
Recovering Peroid	3 Months	
FX Hedging	96.09%	
Portfolio Turnover	1.07	
Sharpe ratio	-	
Alpha	-4.53%	
Beta	-	
Tracking Error	-	

Top 5 Holdings of Master Fund		
Securities	% NAV	
CISCO SYSTEMS INC	3.49	
INTERNATIONAL BUSINESS MACHINES CO	2.49	
AT&T INC	2.36	
QUALCOMM INC	2.08	
INTEL CORPORATION CORP	2.01	

Foreign Investment Allocation of Master Fund		
Country	% NAV	
UNITED STATES	38.01	
JAPAN	21.44	
UNITED KINGDOM	10.43	
FRANCE	7.26	
GERMANY	5.75	

Sector Allocation of Master Fund	
Sector	% NAV
Information Technology	23.29
Financials	18.11
Health Care	10.93
Industrials	10.72
Consumer Discretionary	9.84
Other	27.12

Remark: Master fund data, as of 31 March 2025

% NAV 100.02 Investment in any fund more than 20% of NAV

Fund Name: ISHARES EDGE MSCI WORLD VALUE FACTOR UCITS ETF ISIN code: IE00BP3QZB59

Bloomberg code: IWVL LN

Definition

Maximum Drawdown refers to the highest percentage loss of the fund over the past 5 years (or since inception if the fund has been established for less than 5 years). It is calculated from the highest unit value to the lowest unit value during the period that the unit value is declining. The Maximum Drawdown is an indicator of the risk of loss from investing in the fund. **Recovering Period** is used to give investors an idea of how long it will take from the time of maximum loss of the fund to the recovery of initial investment.

FX Hedging refers to the percentage of investments denominated in foreign currency that are hedged against exchange rate risk.

Portfolio Turnover Ratio (PTR) indicates the trading frequency of securities in the investment portfolio of the fund over a given period. It is calculated by taking the lower value between the total amount of new securities purchased and the total amount of securities sold over the past 1 year, divided by the average NAV of the same period. The fund with high PTR reflects frequent trading by the fund manager which leads to high trading costs. Investors should compare this data with the fund performance in order to evaluate the worthiness of such trading strategy.

Sharpe Ratio is the ratio between the excess return of the fund and the investment risk. It is calculated from the difference between the investment return of the fund and the risk-free rate of return divided of returns for the investment. The Sharpe Ratio reflects how much returns the fund will receive to offset the investment risk of the fund. The fund with a higher Sharpe Ratio means that ii is managed more efficiently because it generates higher excess returns given the same level of investment risk.

Alpha is the excess return of the fund relative to the return of its corresponding benchmark. A high alpha indicates that the fund generates higher return than its benchmark which is resulted from the efficiency of the fund manager in securities selection or determining the right timing for investment.

Beta is a measure of the returns of securities in the portfolio in relation to the market as a whole. A beta of less than 1 indicates that the returns of the fund's portfolio are less volatile than the overall market. On the other hand, a beta of greater than 1 indicates that the returns on the portfolio are more volatile than the market return.

Tracking Error The rate of return of the fund has the efficiency to replicate the corresponding benchmark. If the tracking error is low, it implies that the fund is able to generate similar returns to its benchmark efficiently. The fund with high tracking error will have an average rate of return that is more deviated from the benchmark.

Yield to Maturity (YTM) is the rate of return for investing in a debt instrument assuming that the investor holds the asset until its maturity date. It is calculated from the coupon payments to be earned by the investor over the remaining term of the instrument plus the face value due at maturity which are discounted to a present value. YTM is used to measure the rate of return of a fixed income fund which is based on the weighted average YTM of each debt instrument in the portfolio of the fund. As YTM is expressed as an annual percentage rate, it can be used for performance comparison among the fixed income funds with a 'buy and hold' investment strategy and similar investment characteristics.

SCB Asset Management Co.,Ltd.

Tel.: 0-2949-1500, 0-2777-7777 website: www.scbam.com

Address: 7-8th Floor. SCB Park Plaza 1, 18 Ratchadapisek Road,