

SCB Asset Management Co.,Ltd.

SCB FIXED INCOME PLUS FUND

Super Savings Fund SCBFP-SSF

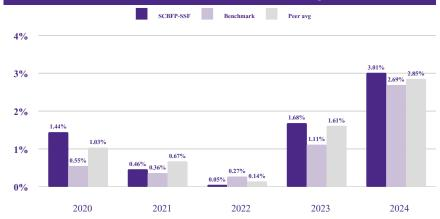
Fund Type / Peer Group

- Fund type: Fixed Income Fund/Super Savings Fund (SSF)/Fund that invests with both domestic and foreign investment exposure
- AIMC category: Mid Term General Bond

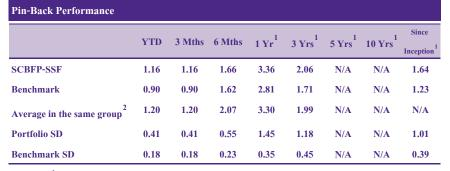
Investment Policy and Strategy

- · The Fund invest in domestic and international deposits, debt instruments with good quality and good returns such as private debt instruments, government/state enterprise debt instruments, debt instruments issued by financial institutions or banks established under specific laws, debt instruments with rating of the instruments or the issuers in investment grade. The Fund will invest in overseas on average in a fiscal year not exceeding 20% of the NAV.
- The Fund may consider investing in derivatives for purposes of enhancing the efficiency of portfolio management and/or hedging exchange rate risk which will be fully hedged.
- Fund's management strategy: The Fund aims to achieve performance higher than the benchmark (Active Management).

Past Performance and Benchmark for the Past 5 Calendar Years (% p.a.)




Remark: In the year the Fund was registered, the performance will be shown from the date of registration of the Fund until the end of calendar year.



Remark: 1% per year

Risk Spectrum



4: Low to Moderate Risk

Invest in government bonds and corporate debt instruments, with no more than 20% of NAV being non-investment grade/unrated instruments

Fund Facts

Inception Date	21 October 2010
Share class launch date	1 July 2020
Dividend payment policy	No
Fund Maturity	None

Fund Manager

Mr.Peeravit Limdeachapun	12 April 2022
MissWatchara Satitpornumnuay	13 November 2018

Benchmark

(1) Short-term Government Bond Index 30% (2) Net Total Return of ThaiBMA Government Bond Index 1-3 Year 50% (3) Net Total Return of ThaiBMA Mark-to-Market Corporate Bond Index (A- up) 1 -3 Year 20%

Notice

- Investment in mutual funds is not a money deposit.
- Past performance of the fund is not a guarantee for future performance.

Certified by the CAC (Thailand's Private Sector Collective Action)

Coalition Against Corruption: CAC

Average in the same group according to the AIMC category of mutual funds

Subscription			Redemption		
Subscription Date:	Subscription Date: Every trading day		Redemption Date: Every trading day		
Office Hours:	From business of 15.30 hrs. SCB business openin hrs.	EASY APP from	Office Hours:	From business opening time 15.30 hrs. SCB EASY APP for business opening time - 16.00 hrs.	
Minimum Initial Subscription: 1,000 Baht		1,000 Baht	Minimum Redemption: None		None
Minimum Subsequent Subscription: 1		1,000 Baht	Minimum Balance	e:	None
			Period of Paymen	t:	T+2 (Settlement within 2 tradings day after redemption date)
			(The Management Company reserves the richange the settlement period, which will no 5 business days from the redemption date.)		eriod, which will not excee

Remark: Investors are not eligible for tax deduction from investment in Super Savings Fund (SSF) from 1 January 2025 onwards.

Fees Collected from the Fund (%p.a. of NAV) (included of VAT)			
Fees	Maximum not exceeding	Actual Charged	
Management Fee	1.66	0.37	
Total Expense	3.21	0.47	

Remark: - The Management Company may consider changing the actual charged fees to reflect its strategy or administrative costs.

Fees Collected from Unit holders (% of Trading Value) (included of VAT)			
F	ees	Maximum not exceeding	Actual Charged
Front-end fee		1.07	waived
Back-end fee		1.07	waived
Switch In fee		1.07	waived
Switch Out fee		1.07	waived
Transfer fee		Baht 10 per 1,000 units	Baht 10 per 1,000 units

Remark: - The Management Company may consider changing the actual charged fees to reflect its strategy or administrative costs.

- Brokerage Fees for trading securities upon purchasing/selling/switching investment units shall not exceed 1.00% of investment unit value (waived).
- The Management Company has not yet allowed the transfer of investment units, in order to comply with investment conditions of Super Savings Fund.

Asset Allocation		Top 5 Holdings		
Asset	% NAV	Securities	Credit rating	% NAV
PN, BE, DEBENTURE,	49.09	ILB56/02/15Y	AAA	6.84
COMMERCIAL PAPER		TLOAN64/6/10.64Y	AAA	6.23
BOND, BOT BOND	46.63	BANK OF THAILAND	AAA	5.18
CUSTODIAN BANK, TERM &	3.36	BOND 4/92/2025		
SAVING DEPOSIT, CERTIFICATE OF DEPOSIT		BANK OF THAILAND	AAA	3.44
OTHER ASSET	1.04	BOND 12/91/2025		
DERIVATIVE	-0.12	BANK OF THAILAND BOND 9/91/2025	AAA	3.38
DERIVATIVE	-0.12	DOND 3/31/2023		

	SCB	FP-SSF
Statistical data		
Maximum Drawdown	-2.20%	%
Recovering Peroid	8 Mont	ths
FX Hedging	118.91	%
Portfolio Turnover	0.87	
Portfolio Duration	2 Years 2 Mont	hs 13 Days
Yield to Maturity	2.20% Per	year
Foreign Investment Allocation		
Country		% NAV
Republic of Korea		2.60
Top 5 Issuers		
Issuer	Credit rating	% NAV
BANK OF THAILAND	AAA	24.20
THE MINISTRY OF FINANCE OF THE	E AAA	22.43
KINGDOM OF THAILAND		
TRUE CORPORATION PCL.	A +	5.21
SCB X PCL.	AA+(tha)	4.19
LAND AND HOUSES PCL.	A	3.81
Credit Rating		
Local	National I	nternational
GOV/AAA/AAA(tha) 47.19		

Definition

Maximum Drawdown refers to the highest percentage loss of the fund over the past 5 years (or since inception if the fund has been established for less than 5 years). It is calculated from the highest unit value to the lowest unit value during the period that the unit value is declining. The Maximum Drawdown is an indicator of the risk of loss from investing in the fund. **Recovering Period** is used to give investors an idea of how long it will take from the time of maximum loss of the fund to the recovery of initial investment.

FX Hedging refers to the percentage of investments denominated in foreign currency that are hedged against exchange rate risk.

Portfolio Turnover Ratio (PTR) indicates the trading frequency of securities in the investment portfolio of the fund over a given period. It is calculated by taking the lower value between the total amount of new securities purchased and the total amount of securities sold over the past 1 year, divided by the average NAV of the same period. The fund with high PTR reflects frequent trading by the fund manager which leads to high trading costs. Investors should compare this data with the fund performance in order to evaluate the worthiness of such trading strategy.

Sharpe Ratio is the ratio between the excess return of the fund and the investment risk. It is calculated from the difference between the investment return of the fund and the risk-free rate of return divided of returns for the investment. The Sharpe Ratio reflects how much returns the fund will receive to offset the investment risk of the fund. The fund with a higher Sharpe Ratio means that ii is managed more efficiently because it generates higher excess returns given the same level of investment risk.

Alpha is the excess return of the fund relative to the return of its corresponding benchmark. A high alpha indicates that the fund generates higher return than its benchmark which is resulted from the efficiency of the fund manager in securities selection or determining the right timing for investment.

Beta is a measure of the returns of securities in the portfolio in relation to the market as a whole. A beta of less than 1 indicates that the returns of the fund's portfolio are less volatile than the overall market. On the other hand, a beta of greater than 1 indicates that the returns on the portfolio are more volatile than the market return.

Tracking Error The rate of return of the fund has the efficiency to replicate the corresponding benchmark. If the tracking error is low, it implies that the fund is able to generate similar returns to its benchmark efficiently. The fund with high tracking error will have an average rate of return that is more deviated from the benchmark.

Yield to Maturity (YTM) is the rate of return for investing in a debt instrument assuming that the investor holds the asset until its maturity date. It is calculated from the coupon payments to be earned by the investor over the remaining term of the instrument plus the face value due at maturity which are discounted to a present value. YTM is used to measure the rate of return of a fixed income fund which is based on the weighted average YTM of each debt instrument in the portfolio of the fund. As YTM is expressed as an annual percentage rate, it can be used for performance comparison among the fixed income funds with a 'buy and hold' investment strategy and similar investment characteristics.

SCB Asset Management Co.,Ltd.

Tel.: 0-2949-1500, 0-2777-7777 website: www.scbam.com

Address: 7-8th Floor. SCB Park Plaza 1, 18 Ratchadapisek Road,