

SCB Asset Management Co.,Ltd.

SCB Electric Vehicles and Future Mobility

Super Savings Fund E-channel SCBEV(SSFE)

Fund Type / Peer Group

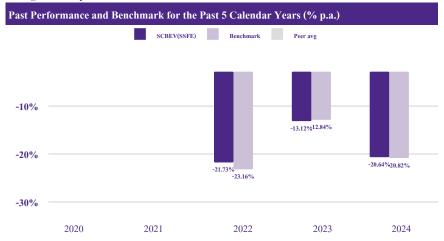
- Fund type: Equity Fund/Cross Investing Fund/Feeder Fund/Super Savings Fund (SSF)/Fund that focuses on investing with foreign investment risk
- AIMC category: Miscellaneous

Investment Policy and Strategy

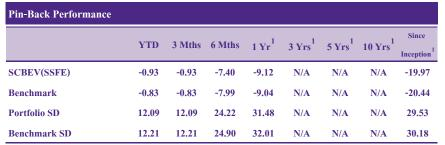
• The Fund is a feeder fund investing mainly in the investment units of KraneShares Electric Vehicles & Future Mobility Index ETF (the Master Fund) USD Currency. The Master Fund seeks to provide investment results that, before fees and expenses, correspond generally to the price and yield performance of the Underlying Index that is the Bloomberg Electric Vehicles Index. The Master Fund will invest at least 80% of its total assets in components of the Underlying Index, depositary receipts, including American depositary receipts ("ADRs"), representing such components, securities underlying depositary receipts in the Underlying Index and instruments that have economic characteristics similar to securities included in the Underlying Index.

The Fund may invest in investment units of mutual funds or property funds (Type 1) or REITs or infra funds under management of SCBAM not exceeding 20% of NAV.

- Management company's name of the master fund: Krane Funds Advisors, LLC
- The Fund may consider investing in derivatives for purposes of enhancing the efficiency of portfolio management and/or hedging exchange rate risk of securities or assets denominated in foreign currencies held by the Fund against Thai baht, not less than 90% of foreign investment value.
- Fund's management strategy: The Fund has a passive management strategy aiming to achieve performance close to the Master Fund while the Master Fund also has a passive management strategy aiming to achieve performance close to the benchmark.




Remark: In the year the Fund was registered, the performance will be shown from the date of registration of the Fund until the end of calendar year.



Remark: ¹% per year

Risk Spectrum



Invest on average over a year no less than 80% of NAV mainly in equity instruments.

Fund Facts	
Inception Date	28 February 2022
Share class launch date	10 June 2022
Dividend payment policy	Yes
Fund Maturity	None
Fund Manager	
Mr.Vijak Na Chiengmai	9 April 2023
MissNarintra Tinnaratsakulchai	28 February 2022

Benchmark

The Master Fund's performance 100% adjusted with the FX hedging cost to calculate return into Thai Baht on investment date (95%) and adjusted with the exchange rate to compare with Thai Baht on return calculation date (5%).

Notice

- Investment in mutual funds is not a money deposit.
- Past performance of the fund is not a guarantee for future performance.

Certified by the CAC (Thailand's Private Sector Collective Action)

Coalition Against Corruption: CAC

Average in the same group according to the AIMC category of mutual funds

Subscription		Redemption	
Subscription Date	Every trading day	Redemption Date: Every tra	ading day
Office Hours:	From business opening time - 15.30 hrs.	Office Hours: From bu 15.30 hrs	siness opening time -
Minimum Initial	Subscription: 1 Baht	Minimum Redemption: N	None
Minimum Subseq	uent Subscription: 1 Baht	Minimum Balance:	None
		Period of Payment:	T+2 (Settlement within 2 tradings day after redemption date)
		(The Management Company reserves the right to change the settlement period, which will not excee 6 business days from the redemption date.)	
		o business days from the re	euemption date.)

Remark: - Investors are not eligible for tax deduction from investment in Super Savings Fund (SSF) from 1 January 2025 onwards.

- Subscribe and redeem of investment units through SCBAM Fund Click Application.

The Management Company may reject subscription orders and/or switch-in orders if the remaining investment unit value, net subscription value of investment units, and net switching-in value of investment units of each unitholder's account and/or each unitholder in all investment units through electronic channels and all types of investment units for tax privileges via electronic channels* when combined with all funds under the management of the Management Company with a combined value of more than one million baht (1 st total value). However, for investment units classified as electronic channels of mutual funds for tax privileges* and investment units classified for tax privileges via electronic channels*, the total value shall not exceed 300,000 Baht (2 nd total value). The 2 nd total value is included in the 1 st total value.

*means Super Savings Fund E-channel share class , Thailand ESG Fund E-channel share classand other share classes for tax benefits through electronic channels that may occur in the future.

**means Retirement Mutual Fund and other mutual funds for tax benefits that may occur in the future.

Fees Collected from the Fund (%p.a. of NAV) (included of VAT)

Fees	Maximum not exceeding	Actual Charged
Management Fee	1.61	waived
Total Expense	2.14	0.11

Remark: - The Management Company may consider changing the actual charged fees to reflect its strategy or administrative costs.

Fees Collected from Unit holders (% of Trading Value) (included of VAT)

Fees	Maximum not exceeding	Actual Charged
Front-end fee	3.21	waived
Back-end fee	3.21	waived
Switch In fee	3.21	waived
Switch Out fee	3.21	waived
Transfer fee	Baht 10 per 1,000 units	Baht 10 per 1,000 units

Remark: - The Management Company may consider changing the actual charged fees to reflect its strategy or administrative costs.

- Brokerage Fees for trading securities upon purchasing/selling/switching investment units shall not exceed 0.75% of investment unit value (actually charged at 0.05%).
- The Management Company has not yet allowed the transfer of investment units, in order to comply with investment conditions of Super Savings Fund.

Asset Allocation		Top 5 Holdings	
Asset	% NAV	Securities	% NAV
UNIT TRUST	98.58	KRANESHARES ELECTRIC	98.58
CUSTODIAN BANK, TERM & SAVING DEPOSIT, CERTIFICATE OF DEPOSIT	1.38	VEHICLES AND FUTURE MOBILITY INDEX ETF	
DERIVATIVE	0.14		
OTHER ASSET	-0.11		

Statistical data		
Maximum Drawdown	-57.50%	
Recovering Peroid	N/A	
FX Hedging	95.82%	
Portfolio Turnover	0.16	
Sharpe ratio	-	
Alpha	0.05%	
Beta	1.01	
Tracking Error	-	

Top 5 Holdings of Master Fund	
Securities	% NAV
BYD CO LTD -A	4.57
XPENG INC-A SHRS	4.44
PANASONIC HOLDINGS CORP	4.22
LI AUTO INC-CLASS A	4.05
CONTEMPORARY A-A	4.05

Foreign Investment Allocation of Master Fund		
Country	% NAV	
CHINA	54.35	
UNITED STATES	14.69	
KOREA, REPUBLIC OF	9.07	
AUSTRALIA	5.98	
JAPAN	5.61	

Sector Allocation of Master Fund		
Sector	% NAV	
Consumer Discretionary	47.43	
Materials	26.57	
Industrials	23.68	
Information Technology	2.31	

Remark: Master fund data, as of 31 March 2025

Investment in any fund more than 20% of NAV

Fund Name: KRANESHARES ELECTRIC VEHICLES AND FUTURE

MOBILITY INDEX ETF

ISIN code: US5007678270

Bloomberg code: KARS UP

Definition

Maximum Drawdown refers to the highest percentage loss of the fund over the past 5 years (or since inception if the fund has been established for less than 5 years). It is calculated from the highest unit value to the lowest unit value during the period that the unit value is declining. The Maximum Drawdown is an indicator of the risk of loss from investing in the fund. **Recovering Period** is used to give investors an idea of how long it will take from the time of maximum loss of the fund to the recovery of initial investment.

FX Hedging refers to the percentage of investments denominated in foreign currency that are hedged against exchange rate risk.

Portfolio Turnover Ratio (PTR) indicates the trading frequency of securities in the investment portfolio of the fund over a given period. It is calculated by taking the lower value between the total amount of new securities purchased and the total amount of securities sold over the past 1 year, divided by the average NAV of the same period. The fund with high PTR reflects frequent trading by the fund manager which leads to high trading costs. Investors should compare this data with the fund performance in order to evaluate the worthiness of such trading strategy.

Sharpe Ratio is the ratio between the excess return of the fund and the investment risk. It is calculated from the difference between the investment return of the fund and the risk-free rate of return divided of returns for the investment. The Sharpe Ratio reflects how much returns the fund will receive to offset the investment risk of the fund. The fund with a higher Sharpe Ratio means that ii is managed more efficiently because it generates higher excess returns given the same level of investment risk.

Alpha is the excess return of the fund relative to the return of its corresponding benchmark. A high alpha indicates that the fund generates higher return than its benchmark which is resulted from the efficiency of the fund manager in securities selection or determining the right timing for investment.

Beta is a measure of the returns of securities in the portfolio in relation to the market as a whole. A beta of less than 1 indicates that the returns of the fund's portfolio are less volatile than the overall market. On the other hand, a beta of greater than 1 indicates that the returns on the portfolio are more volatile than the market return.

Tracking Error The rate of return of the fund has the efficiency to replicate the corresponding benchmark. If the tracking error is low, it implies that the fund is able to generate similar returns to its benchmark efficiently. The fund with high tracking error will have an average rate of return that is more deviated from the benchmark.

Yield to Maturity (YTM) is the rate of return for investing in a debt instrument assuming that the investor holds the asset until its maturity date. It is calculated from the coupon payments to be earned by the investor over the remaining term of the instrument plus the face value due at maturity which are discounted to a present value. YTM is used to measure the rate of return of a fixed income fund which is based on the weighted average YTM of each debt instrument in the portfolio of the fund. As YTM is expressed as an annual percentage rate, it can be used for performance comparison among the fixed income funds with a 'buy and hold' investment strategy and similar investment characteristics.

SCB Asset Management Co.,Ltd.

Tel.: 0-2949-1500, 0-2777-7777 website: www.scbam.com

Address: 7-8th Floor. SCB Park Plaza 1, 18 Ratchadapisek Road,