

SCB Asset Management Co.,Ltd.

SCB Dynamic 2 Fund

SCBDM2

Fund Type / Peer Group

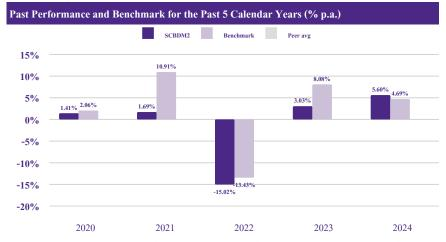
- Fund type: Mixed Fund/Cross Investing Fund/Fund of Funds/Fund that focuses on investing with foreign investment risk
- AIMC category: Miscellaneous

Investment Policy and Strategy

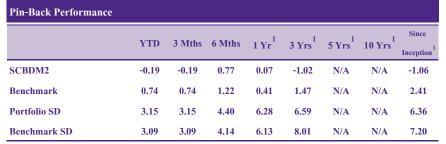
• The Fund invests in equities, debt instruments, hybrid instruments, deposits, investment units of funds, such as property funds, Real Estate Investment Trusts (REITs), infrastructure funds, CIS, Exchange Traded Fund (ETF), private equity investment units, etc. The investment proportion is at the fund manager's discretion.

The Fund may invest in investment units of mutual funds or property funds (Type 1) or REITs or infra funds under management of SCBAM not exceeding 100% of NAV.

- The Fund may consider investing in derivatives for purposes of enhancing the efficiency of portfolio management and/or hedging exchange rate risk which depends on fund manager's discretion.
- Fund's management strategy: The Fund aims to achieve performance higher than the benchmark (Active Management).




Remark: In the year the Fund was registered, the performance will be shown from the date of registration of the Fund until the end of calendar year.



Remark: 1% per year

Risk Spectrum



5: Moderate to High Risk

Invest in equity instruments, debt instruments and/or alternative assets, with the ratio of equity investments less than 80% of NAV.

Fund Facts

Inception Date 11 August 2020

Share class launch date

Dividend payment policy No

Fund Maturity None

Fund Manager

Mr.Vijak Na Chiengmai 9 April 2023

MissNarintra Tinnaratsakulchai 2 November 2021

Benchmark

(1) Bloomberg Developed Markets Large & Mid Cap Net Return Index (USD) 30% (2) Bloomberg US Aggregate Total Return Value Unhedged USD Index 70% Item (1) adjusted with the FX hedging cost to calculate return into Thai Baht on investment date (80%) and adjusted with the exchange rate to compare with Thai Baht on return calculation date (20%) and Item (2) adjusted with the FX hedging cost to calculate return into Thai Baht on investment date (95%) and adjusted with the exchange rate to compare with Thai Baht on return calculation date (5%). (Change of benchmark is effective from 1 April 2025 onwards.)

Notice

- Investment in mutual funds is not a money deposit.
- Past performance of the fund is not a guarantee for future performance.

Certified by the CAC (Thailand's Private Sector Collective Action)

Coalition Against Corruption: CAC

Average in the same group according to the AIMC category of mutual funds

Subscription			Redemption		
Subscription Date:	Offering once d	uring the IPO	Redemption Date: Office Hours:		trading day business opening time -
15	From business opening time - 15.30 hrs. SCB EASY APP from business opening time - 16.00		15.30 hrs. SCB EASY APP from business opening time - 16.00 hrs.		
	hrs.		Minimum Redem	ption:	1,000 Baht
Minimum Initial Subscription:		1,000 Baht	Minimum Balance	e:	1,000 Baht
Minimum Subseq	uent Subscription:	None	Period of Paymen	t:	T+5 (Settlement within 5 tradings day after redemption date)
		(The Management Company reserves the right to			
		change the settlement period, which will not exceed			
		7 business days from the redemption date.)			

Statistical data	
Maximum Drawdown	-17.33%
Recovering Peroid	N/A
FX Hedging	45.76%
Portfolio Turnover	1.37
Sharpe ratio	-
Alpha	-
Beta	-
Tracking Error	-

Fees Collected from the Fund (%p.a. of NAV) (included of VAT)				
Fees	Maximum not exceeding	Actual Charged		
Management Fee	2.68	0.80		
Total Expense	3.21	0.98		

Remark : - The Management Company may consider changing the actual charged fees to reflect its strategy or administrative costs.

Fees	Maximum not exceeding	Actual Charged	
Front-end fee	3,21	0.80	
Back-end fee	3,21	waived	
Switch In fee	3.21	0.80	
Switch Out fee	3.21	waived	
Transfer fee	Baht 10 per 1,000 units	Baht 10 per 1,000 units	

Remark: - The Management Company may consider changing the actual charged fees to reflect its strategy or administrative costs.

- Brokerage Fees for trading securities upon purchasing/selling/switching investment units shall not exceed 0.75% of investment unit value (waived).

Asset Allocation		Top 5 Holdings	
Asset	% NAV	Securities	% NAV
UNIT TRUST	96.72	ISHARES CORE GLOBAL	21.14
CUSTODIAN BANK, TERM &	3.04	AGGREGATE BOND UCITS ETF	
SAVING DEPOSIT, CERTIFICATE		VANGUARD SHORT-TERM	20.48
OF DEPOSIT		CORPORATE BOND ETF	
DERIVATIVE	0.36	ISHARE SHORT TREASURY BOND	15.20
OTHER ASSET	-0.13	VANGUARD INTERMEDIATE-	10.32
		TERM CORPORATE BOND ETF	
		ISHARES MSCI ACWI ETF	7.53

Investment in any fund more than 20% of NAV

Fund Name: ISHARES CORE GLOBAL AGGREGATE BOND UCITS ETF ISIN code: IE00BZ043R46

Bloomberg code: AGGU LN

Fund Name: VANGUARD SHORT-TERM CORPORATE BOND ETF ISIN code: US92206C4096

Bloomberg code: VCSH UQ

Definition

Maximum Drawdown refers to the highest percentage loss of the fund over the past 5 years (or since inception if the fund has been established for less than 5 years). It is calculated from the highest unit value to the lowest unit value during the period that the unit value is declining. The Maximum Drawdown is an indicator of the risk of loss from investing in the fund. **Recovering Period** is used to give investors an idea of how long it will take from the time of maximum loss of the fund to the recovery of initial investment.

FX Hedging refers to the percentage of investments denominated in foreign currency that are hedged against exchange rate risk.

Portfolio Turnover Ratio (PTR) indicates the trading frequency of securities in the investment portfolio of the fund over a given period. It is calculated by taking the lower value between the total amount of new securities purchased and the total amount of securities sold over the past 1 year, divided by the average NAV of the same period. The fund with high PTR reflects frequent trading by the fund manager which leads to high trading costs. Investors should compare this data with the fund performance in order to evaluate the worthiness of such trading strategy.

Sharpe Ratio is the ratio between the excess return of the fund and the investment risk. It is calculated from the difference between the investment return of the fund and the risk-free rate of return divided of returns for the investment. The Sharpe Ratio reflects how much returns the fund will receive to offset the investment risk of the fund. The fund with a higher Sharpe Ratio means that ii is managed more efficiently because it generates higher excess returns given the same level of investment risk.

Alpha is the excess return of the fund relative to the return of its corresponding benchmark. A high alpha indicates that the fund generates higher return than its benchmark which is resulted from the efficiency of the fund manager in securities selection or determining the right timing for investment.

Beta is a measure of the returns of securities in the portfolio in relation to the market as a whole. A beta of less than 1 indicates that the returns of the fund's portfolio are less volatile than the overall market. On the other hand, a beta of greater than 1 indicates that the returns on the portfolio are more volatile than the market return.

Tracking Error The rate of return of the fund has the efficiency to replicate the corresponding benchmark. If the tracking error is low, it implies that the fund is able to generate similar returns to its benchmark efficiently. The fund with high tracking error will have an average rate of return that is more deviated from the benchmark.

Yield to Maturity (YTM) is the rate of return for investing in a debt instrument assuming that the investor holds the asset until its maturity date. It is calculated from the coupon payments to be earned by the investor over the remaining term of the instrument plus the face value due at maturity which are discounted to a present value. YTM is used to measure the rate of return of a fixed income fund which is based on the weighted average YTM of each debt instrument in the portfolio of the fund. As YTM is expressed as an annual percentage rate, it can be used for performance comparison among the fixed income funds with a 'buy and hold' investment strategy and similar investment characteristics.

SCB Asset Management Co.,Ltd.

Tel.: 0-2949-1500, 0-2777-7777 website: www.scbam.com