

SCB Asset Management Co.,Ltd.

SCB China A Shares Active Equity

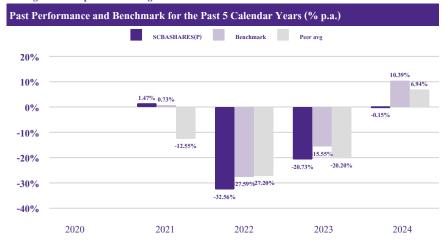
Individual/Group SCBASHARES(P)

Fund Type / Peer Group

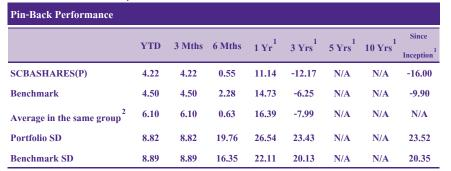
- Fund type: Equity Fund/Cross Investing Fund/Feeder Fund/Fund that focuses on investing with foreign investment risk
- AIMC category: Greater China Equity

Investment Policy and Strategy

- The Fund is a feeder fund investing mainly in the investment units of Schroder International Selection Fund China A (the Master Fund) Class C Accumulation USD. The Master Fund invests at least two-thirds of its assets in equity and equity related securities of Chinese companies listed and traded on Chinese stock exchanges such as Shenzhen or Shanghai Stock Exchanges (China A-Shares). The Fund may invest in investment units of mutual funds or property funds (Type 1) or REITs or infra funds under management of SCBAM not exceeding 20% of NAV.
- Management company's name of the master fund: Schroder Investment Management (Europe) S.A.
- The Fund may consider investing in derivatives for purposes of enhancing the efficiency of portfolio management and/or hedging exchange rate risk which depends on fund manager's discretion.
- Fund's management strategy: The Fund has a passive management strategy aiming to achieve performance close to the Master Fund while the Master Fund has an active management strategy aiming to achieve performance higher than the benchmark.




Remark: In the year the Fund was registered, the performance will be shown from the date of registration of the Fund until the end of calendar year.



Remark: ¹% per year

Risk Spectrum



6: High Risk

Invest on average over a year no less than 80% of NAV mainly in equity instruments.

Fund Facts

Inception Date	9 November 2021	
Share class launch date	21 December 2021	
Dividend payment policy	No	
Fund Maturity	None	

Fund Manager

Mr.Vijak Na Chiengmai	9 April 2023
MissNarintra Tinnaratsakulchai	9 November 2021

Benchmark

The Master Fund's performance 100% adjusted with the FX hedging cost to calculate return into Thai Baht on investment date (80%) and adjusted with the exchange rate to compare with Thai Baht on return calculation date (20%) (Change of benchmark is effective from 1 April 2025 onwards.)

Notice

- Investment in mutual funds is not a money deposit.
- Past performance of the fund is not a guarantee for future performance.

Certified by the CAC (Thailand's Private Sector Collective Action)

Coalition Against Corruption: CAC

Subscription		Redemption	
Subscription Dat	e: Every trading day	Redemption Date: Every tr	ading day
Office Hours:	From business opening time - 15.30 hrs.	Office Hours: From bu	siness opening time -
Minimum Initia	Subscription: 1 Baht	Minimum Redemption:	1 Baht
Minimum Subse	quent Subscription: 1 Baht	Minimum Balance:	1 Baht
		Period of Payment:	T+4 (Settlement within 4 tradings day after redemption date)
		(The Management Company reserves the right to change the settlement period, which will not excee	
		6 business days from the r	edemption date)

Remark: Initially, the Management Company only provides services to provident fund and/or private funds under the management of the Management Company.

Fees Collected from the Fund (%p.a. of NAV) (included of VAT)			
Fees	Maximum not exceeding	Actual Charged	
Management Fee	1.61	waived	
Total Expense	2.14	0.10	

Remark : - The Management Company may consider changing the actual charged fees to reflect its strategy or administrative costs.

Fees Collected from Unit holders (% of Trading Value) (included of VAT)				
Fees Maximum not exceeding Actual Charged				
Front-end fee	3,21	waived		
Back-end fee	3,21	waived		
Switch In fee	3,21	waived		
Switch Out fee	3,21	waived		
Transfer fee	Baht 10 per 1,000 units	Baht 10 per 1,000 units		

 $Remark: \hbox{- The Management Company may consider changing the actual charged fees to reflect its strategy or administrative costs.}$

- Brokerage Fees for trading securities upon purchasing/selling/switching investment units shall not exceed 0.75% of investment unit value (waived).

Asset Allocation		Top 5 Holdings	
Asset	% NAV	Securities	% NAV
UNIT TRUST	99.12	SCHRODER INTERNATIONAL	99.12
CUSTODIAN BANK, TERM & SAVING DEPOSIT, CERTIFICATE OF DEPOSIT	1.65	SELECTION FUND CHINA A	

-0.33

-0.44

OTHER ASSET

DERIVATIVE

Statistical data		
Maximum Drawdown	-56.63%	
Recovering Peroid	N/A	
FX Hedging	76.83%	
Portfolio Turnover	0.06	
Sharpe ratio	-0.56	
Alpha	-6.07%	
Beta	0.99	
Tracking Error		

Top 5 Holdings of Master Fund		
Securities	% NAV	
Contemporary Amperex Technology Co Ltd	4.60	
China Merchants Bank Co Ltd	3.20	
Bank of Ningbo Co Ltd	3.20	
Hubei Dinglong Co Ltd	3.10	
Changzhou Xingyu Automotive Lighting Systems Co Ltd	3.10	

Sector Allocation of Master Fund		
Sector	% NAV	
Industrials	18.20	
Information Technology	16.20	
Materials	15.50	
Consumer Discretionary	12.60	
Financials	11.80	
Other	25.50	

Remark: Master fund data, as of 31 March 2025

Investment in any fund more than 20% of NAV

Fund Name: SCHRODER INTERNATIONAL SELECTION FUND CHINA A ISIN code: LU1713307699

Bloomberg code: SCISCAC LX

Definition

Maximum Drawdown refers to the highest percentage loss of the fund over the past 5 years (or since inception if the fund has been established for less than 5 years). It is calculated from the highest unit value to the lowest unit value during the period that the unit value is declining. The Maximum Drawdown is an indicator of the risk of loss from investing in the fund. **Recovering Period** is used to give investors an idea of how long it will take from the time of maximum loss of the fund to the recovery of initial investment.

FX Hedging refers to the percentage of investments denominated in foreign currency that are hedged against exchange rate risk.

Portfolio Turnover Ratio (PTR) indicates the trading frequency of securities in the investment portfolio of the fund over a given period. It is calculated by taking the lower value between the total amount of new securities purchased and the total amount of securities sold over the past 1 year, divided by the average NAV of the same period. The fund with high PTR reflects frequent trading by the fund manager which leads to high trading costs. Investors should compare this data with the fund performance in order to evaluate the worthiness of such trading strategy.

Sharpe Ratio is the ratio between the excess return of the fund and the investment risk. It is calculated from the difference between the investment return of the fund and the risk-free rate of return divided of returns for the investment. The Sharpe Ratio reflects how much returns the fund will receive to offset the investment risk of the fund. The fund with a higher Sharpe Ratio means that ii is managed more efficiently because it generates higher excess returns given the same level of investment risk.

Alpha is the excess return of the fund relative to the return of its corresponding benchmark. A high alpha indicates that the fund generates higher return than its benchmark which is resulted from the efficiency of the fund manager in securities selection or determining the right timing for investment.

Beta is a measure of the returns of securities in the portfolio in relation to the market as a whole. A beta of less than 1 indicates that the returns of the fund's portfolio are less volatile than the overall market. On the other hand, a beta of greater than 1 indicates that the returns on the portfolio are more volatile than the market return.

Tracking Error The rate of return of the fund has the efficiency to replicate the corresponding benchmark. If the tracking error is low, it implies that the fund is able to generate similar returns to its benchmark efficiently. The fund with high tracking error will have an average rate of return that is more deviated from the benchmark.

Yield to Maturity (YTM) is the rate of return for investing in a debt instrument assuming that the investor holds the asset until its maturity date. It is calculated from the coupon payments to be earned by the investor over the remaining term of the instrument plus the face value due at maturity which are discounted to a present value. YTM is used to measure the rate of return of a fixed income fund which is based on the weighted average YTM of each debt instrument in the portfolio of the fund. As YTM is expressed as an annual percentage rate, it can be used for performance comparison among the fixed income funds with a 'buy and hold' investment strategy and similar investment characteristics.

SCB Asset Management Co.,Ltd.

Tel.: 0-2949-1500, 0-2777-7777 website: www.scbam.com

Address: 7-8th Floor. SCB Park Plaza 1, 18 Ratchadapisek Road,